**FACTSHEET** 

30/04/2025

#### BOND

## Key Information (Source: Amundi)

Net Asset Value (NAV): 159.56 (EUR) NAV and AUM as of: 30/04/2025 Assets Under Management (AUM): 537.85 ( million EUR )

ISIN code: LU1287023003 Replication type: Physical

Benchmark

100% BLOOMBERG EURO TREASURY 50BN 5-7

YEAR BOND INDEX

Date of the first NAV: 18/01/2007 First NAV: 100.00 ( EUR )

switching, redeeming and/or transferring shares."

#### **Objective and Investment Policy**

The Amundi Euro Government Bond 5-7Y (DR) UCITS ETF - Acc is a UCITS compliant exchange traded fund that aims to track the Bloomberg Barclays Euro Treasury 50bn 5-7 Year Bond Index.

#### Risk Indicator (Source: Fund Admin)



The risk indicator assumes you keep the product for 3

The summary risk indicator is a guide to the level of risk of this product compared to other products. It shows how likely it is that the product will lose money because of movement in the markets or because we are not able to pay you.

It is important for potential investors to evaluate the risks described below and in the fund prospectus which can be found on www.amundietf.com

CAPITAL AT RISK: ETFs are tracking instruments: Their risk profile is similar to a

CAPITAL AT RISK: ETFs are tracking instruments: Their risk profile is similar to a direct investment in the Underlying Index. Investors' capital is fully at risk and investors may not get back the amount originally invested.

REPLICATION RISK: The fund objectives might not be reached due to unexpected events on the underlying markets which will impact the index calculation and the efficient fund replication.

COUNTERPARTY RISK: Investors are exposed to risks resulting from the use of an OTC Swap with MORGAN STANLEY BANK AG, SOCIETE GENERALE. In-line with UCITS guidelines, the exposure to the counterparty cannot exceed 10% of the total fund assets. Physically replicated ETFs may have counterparty risk. the total fund assets. Physically replicated ETFs may have counterparty risk

the total fund assets. Physically replicated EIFs may have counterparty risk resulting from the use of a Securities Lending Programme.

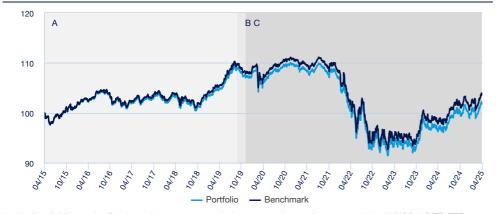
UNDERLYING RISK: The Underlying Index of a Amundi EIF may be complex and volatile. When investing in commodities, the Underlying Index is calculated with reference to commodity futures contracts exposing the investor to a liquidity risk linked to costs such as cost of carry and transportation. EIFs exposed to Emerging Markets carry a greater risk of potential loss than investment in Developed Markets as they are exposed to a wide range of unpredictable Emerging Market risks. erging Market risks.

CURRENCY RISK: ETFs may be exposed to currency risk if the ETF is denominated in a currency different to that of the Underlying Index they are tracking. This means that exchange rate fluctuations could have a negative or

positive effect on returns.

LIQUIDITY RISK: Liquidity is provided by registered market-makers on the respective stock exchange where the ETF is listed. On-exchange liquidity may be limited as a result of a suspension in the underlying market represented by the Underlying Index tracked by the ETF; a failure in the systems of one of the relevant stock exchanges, The market-maker systems; or an abnormal trading situation or event.

#### Performances from 30/04/2015 to 30/04/2025 (Source: Fund Admin)



« Technical net asset values may be calculated and published for any calendar day (excluding Saturdays and Sundays) that is neither a

business day nor a transaction day. These technical net asset values are merely indicative and will not be the basis for purchasing,

Returns (Source: Fund Admin) - Past performance does not predict future returns

A: Until 21/07/2016, the Funds performances recorded correspond to performances of the LYXOR UCITS ETF B: Until 13/12/2019, the Fund's Benchmark Index was "FTSE MTS Eurozone Government Bond IG 5-7Y (Mid C: From 13/12/2019 The benchmark is BLOOMBERG EURO TREASURY 50BN 5-7 YEAR BOND INDEX

#### Cumulative returns\* (Source: Fund Admin)

	YTD	1 month	3 months	1 year	3 years	5 years	10 years
Since	31/12/2024	31/03/2025	31/01/2025	30/04/2024	29/04/2022	30/04/2020	30/04/2015
Portfolio	1.72%	1.97%	1.72%	5.90%	1.73%	-4.35%	2.16%
Benchmark	1.76%	1.97%	1.75%	6.04%	2.21%	-3.52%	3.91%
Spread	-0.04%	0.00%	-0.03%	-0.14%	-0.48%	-0.83%	-1.75%

### Calendar year performance\* (Source: Fund Admin)

	2024	2023	2022	2021	2020	2019	2018	2017	2016	2015
Portfolio	2.02%	6.96%	-14.46%	-2.00%	2.64%	3.99%	-0.02%	0.17%	1.91%	1.84%
Benchmark	2.18%	7.14%	-14.32%	-1.81%	2.84%	4.18%	0.15%	0.31%	2.08%	1.99%
Spread	-0.16%	-0.18%	-0.14%	-0.19%	-0.20%	-0.19%	-0.17%	-0.14%	-0.18%	-0.15%

Source : Amundi. The above cover complete periods of 12 months for each calendar year. Past performance is no predictor of current and future results and does not guarantee future yield. Any losses or gains do not take into consideration any costs, commissions and fees incurred by the investor in the issue and buyout of the shares (e.g. taxes, brokerage fees or other commissions deducted by the financial intermediary). If performance is calculated in a currency other than the euro, any losses or gains generated can thereby be affected by exchange rate fluctuations (both upward and downward). The discrepancy accounts for the performance difference between the portfolio and the index

# Risk indicators (Source: Fund Admin) \*

	1 year	3 years
Portfolio volatility	4.04%	5.89%
Benchmark volatility	4.04%	5.89%
Ex-post Tracking Error	0.03%	0.03%
Sharpe ratio	0.57	-0.37

\* Volatility is a statistical indicator that measures an asset's variations around its average value. For example, market variations of +/- 1.5% per day correspond to a volatility of 25% per year.

The Tracking Error represents the annualised volatility of the performance differences between the ETF and the benchmark











#### **Description of the Index**

The index is representative of the performance of EUR denominated government bonds issued by countries of the European Monetary Union with at least €50bn of government bonds in issuance. Eligible securities must have maturities of at least 5 years and no more than 7 years, with a minimum outstanding amount of €300m.

#### Portfolio Data (Source: Amundi)

#### Information (Source: Amundi)

Asset class : Bond Exposure : Eurozone

Holdings: 54

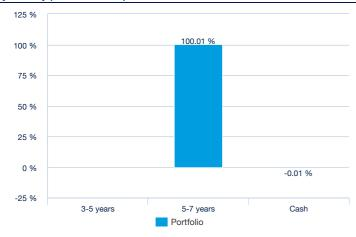
#### Portfolio Indicators (Source: Fund Admin)

	Portfolio
Modified duration <sup>1</sup>	5.52
Average rating <sup>2</sup>	A-
Yield To Maturity	2.46%

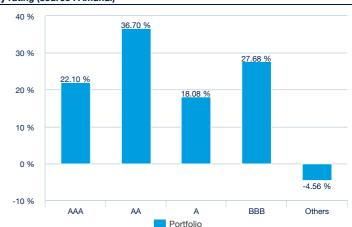
<sup>&</sup>lt;sup>1</sup> Modified duration (in points) estimates a bond portfolio's percentage price change for 1% change in yield

#### Portfolio Breakdown (Source: Amundi)

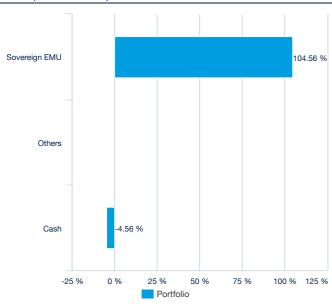
#### By maturity (Source: Amundi)



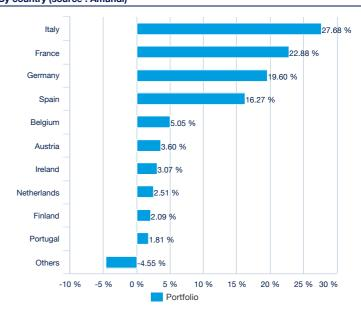
#### By rating (source : Amundi)



#### By issuer (Source: Amundi)



# By country (source : Amundi)





<sup>&</sup>lt;sup>2</sup> Based on cash bonds and CDS but excludes other types of derivatives





# Principal characteristics (Source : Amundi)

Fund structure	SICAV under Luxembourg law				
UCITS compliant	UCITS				
Management Company	Amundi Luxembourg SA				
Administrator	SOCIETE GENERALE LUXEMBOURG				
Custodian	SOCIETE GENERALE LUXEMBOURG				
Independent auditor	PRICEWATERHOUSECOOPERS LUXEMBOURG				
Share-class inception date	21/07/2016				
Share-class reference currency	EUR				
Classification	Not applicable				
Type of shares	Accumulation				
ISIN code	LU1287023003				
Minimum investment to the secondary market	1 Share(s)				
Frequency of NAV calculation	Daily				
Management fees and other administrative or operating costs	0.15%				
Entry charge (maximum)	5.00%				
Exit charge (maximum)	5.00%				
Fiscal year end	September				

### Listing data (source : Amundi)

Place	Hours	CCY	Mnemo	Bloomberg Ticker	Bloomberg iNAV	Reuters RIC	Reuters iNAV
Nyse Euronext Paris	9:00 - 17:30	EUR	MTC	MTC FP	EM57IV	LMTC.PA	EM57IV
Deutsche Börse	9:00 - 17:30	EUR	MTC	LYXC GY	EM57IV	LYXC.DE	EM57IV
Borsa Italiana	9:00 - 17:30	EUR	MTC	EM57 IM	EM57IV	EM57.MI	EM57IV
Berne Exchange	9:00 - 17:30	EUR	MTC	LYMTC BW	EM57IV	LYMTC.BN	EM57IV

Contact								
ETF Sales contact		Amundi contact						
France & Luxembourg Germany & Austria Italy Switzerland (German) Switzerland (French) United Kingdom UNITED KINGDOM (Instit) Netherlands	+33 (0)1 76 32 65 76 +49 (0) 800 111 1928 +39 02 0065 2965 +41 44 588 99 36 +41 22 316 01 51 +44 (0) 20 7 074 9598 +44 (0) 800 260 5644 +31 20 794 04 79	Amundi ETF 90 bd Pasteur CS 21564 75 730 Paris Cedex 15 - France Hotline: +33 (0)1 76 32 47 74 info-etf@amundi.com  ETF Capital Markets contact						
Nordic countries +46 8 5348 2271 Hong Kong +65 64 39 93 50 Spain +34 914 36 72 45		Téléphone Bloomberg IB Chat	+33 (0)1 76 32 19 93 Capital Markets Amundi ETF Capital Markets Amundi HK ETF					







#### **Index Providers**

BLOOMBERG® is a trademark and service mark of Bloomberg Finance L.P. Bloomberg Finance L.P. and its affiliates (collectively, "Bloomberg"), including Bloomberg Index Services Limited, the administrator of the Index ("BISL"), or Bloomberg's licensors own all proprietary rights in the Index. Bloomberg is not the issuer or producer of the Sub-Fund and Bloomberg has no responsibilities, obligations or duties to investors in the Sub-Fund. The Index is licensed for use by the Management Company as the Issuer of the Sub-Fund. The only relationship of Bloomberg with the Issuer in respect of the Index is the licensing of the Index, which is determined, composed and calculated by BISL, or any successor thereto, without regard to the Issuer or the Sub-Fund or the owners of the Sub-Fund. Investors acquire the Sub-Fund from the Management Company and investors neither acquire any interest in the Index nor enter into any relationship of any kind whatsoever with Bloomberg upon making an investment in the Sub-Fund. The Sub-Fund are not sponsored, endorsed, sold or promoted by Bloomberg. Bloomberg makes no representation or warranty, express or implied, regarding the advisability of investing in the Sub-Fund or the advisability of investing in securities generally or the ability of the Index to track corresponding or relative market performance. Bloomberg has not passed on the legality or suitability of the Sub-Fund with respect to any person or entity. Bloomberg is not responsible for or has participated in the determination of the timing of, prices at, or quantities of the Sub-Fund to be issued. Bloomberg has no obligation to take the needs of the Issuer or the owners of the Sub-Fund or any other third party into consideration in determining, composing or calculating the Index. Bloomberg has no obligation or liability in connection with administration, marketing or trading of the Sub-Fund. The licensing agreement between Bloomberg and the Management Company is solely for the benefit of Bloomberg and the Management Company not for the benefit of the owners of the Sub-Fund, investors or other third parties. BLOOMBERG SHALL HAVE NO LIABILITY TO THE ISSUER, INVESTORS OR OTHER THIRD PARTIES FOR THE QUALITY, ACCURACY AND/OR COMPLETENESS OF THE INDEX. BLOOMBERG MAKES NO WARRANTY, EXPRESS OR IMPLIED, AS TO RESULTS TO BE OBTAINED BY THE ISSUER, THE INVESTORS OR ANY OTHER PERSON OR ENTITY FROM THE USE OF THE INDEX OR ANY DATA INCLUDED THEREIN. BLOOMBERG MAKES NO EXPRESS OR IMPLIED WARRANTIES, AND HEREBY EXPRESSLY DISCLAIMS ALL WARRANTIES OF MERCHANTABILITY OR FITNESS FOR A PARTICULAR PURPOSE OR USE WITH RESPECT TO THE INDEX OR ANY DATA INCLUDED THEREIN. BLOOMBERG RESERVES THE RIGHT TO CHANGE THE METHODS OF CALCULATION OR PUBLICATION, OR TO CEASE THE CALCULATION OR PUBLICATION OF THE INDEX, AND BLOOMBERG SHALL NOT BE LIABLE FOR ANY MISCALCULATION OF OR ANY INCORRECT, DELAYED OR INTERRUPTED PUBLICATION WITH RESPECT TO ANY OF THE INDEX. BLOOMBERG SHALL NOT BE LIABLE FOR ANY DAMAGES, INCLUDING, WITHOUT LIMITATION, ANY SPECIAL, INDIRECT OR CONSEQUENTIAL DAMAGES, OR ANY LOST PROFITS, EVEN IF ADVISED OF THE POSSIBLITY OF SUCH, RESULTING FROM THE USE OF THE INDEX OR ANY DATA INCLUDED THEREIN OR WITH RESPECT TO THE SUB-FUND.

#### Important information

This document is of a commercial nature and not of a regulatory nature.

It is each investor's responsibility to ascertain that it is authorised to subscribe, or invest into this product.

Prior to investing in the product, investors should seek independent financial, tax, accounting and legal advice.

Amundi Euro Government Bond 5-7Y is an investment company with Variable Capital (SICAV) incorporated under Luxembourg Law, listed on the official list of Undertakings for Collective Investment, authorised under Part I of the Luxembourg Law of 17th December 2010 (the "2010 Law") on Undertakings for Collective Investment in accordance with provisions of the Directive 2009/65/EC (the 2009 Directive") and subject to the supervision of the Commission de Surveillance du Secteur Financier (CSSF). The product is a sub-fund of Amundi Euro Government Bond 5-7Y and has been approved by the CSSF and has been notified to the AMF to be marketed in France.

Amundi Asset Management ("Amundi AM") recommend that investors read carefully the "risk factors" section of the product's prospectus and the "Risk and reward" section of the Key Investor Information Document (KIID). The prospectus in English and the KIID in French are available free of charge on www.amundietf.com or upon request to nfo@amundietf.com

The attention of investors is drawn to the fact that, the prospectus is only available in English.

Units of a specific UCITS ETF managed by an asset manager and purchased on the secondary market cannot usually be sold directly back to the asset manager itself. Investors must buy and sell units on a secondary market with the assistance of an intermediary (e.g. a stockbroker) and may incur fees for doing so. In addition, investors may pay more than the current net asset value when buying units and may receive less than the current net asset value when selling them.

Updated composition of the product's investment portfolio is available on www.amundietf.com. In addition, the indicative net asset value is published on the Reuters and Bloomberg pages of the product, and might also be mentioned on the websites of the stock exchanges where the product is listed.

There is no guarantee that the fund's objective will be met. The fund may not always be able to replicate exactly the performance of the index (or indices).

This product includes a risk of capital loss. The redemption value of this product may be less than the amount initially invested. In a worst case scenario, investors could sustain the loss of their entire investment.

The index referred to herein (the "Index") is not sponsored, approved or sold by Amundi Asset Management ("Amundi AM"). Amundi AM shall not assume any responsibility in this respect. The accuracy, completeness or relevance of the information which has been drawn from external sources is not guaranteed although it is drawn from sources reasonably believed to be reliable. Subject to any applicable law, Amundi AM shall not assume any liability in this respect. The market information displayed in this document is based on data at a given moment and may change from time to time.

THIS DOCUMENT DOES NOT CONSTITUTE AN OFFER FOR SALE OF SECURITIES IN THE UNITED STATES OF AMERICA. THE PRODUCT HEREIN DESCRIBED WILL NOT BEREGISTERED UNDER THE U.S. SECURITIES ACT OF 1933, AS AMENDED (THE "U.S. SECURITIES ACT") AND MAY NOT BE OFFERED OR SOLD IN THE UNITED STATES OF AMERICAWITHOUT BEING REGISTERED OR BEING EXEMPTED FROM REGISTRATION UNDER THE U.S. SECURITIES ACT.

This factsheet is issued by Amundi Asset Management, société anonyme à directoire et conseil de surveillance having its registered office at 91-93, boulevard Pasteur, 75015Paris (France), 419 223 375 RCS Nanterre, authorized and regulated by the Autorité des marchés financiers (AMF). Amundi AM is represented in the UK by Amundi Asset Management UK LLP, which isauthorized and regulated by Financial Conduct Authority in the UK.

