FACTSHEET

Marketing

30/04/2025

BOND

Key Information (Source: Amundi)

Net Asset Value (NAV): 7.55 (EUR) NAV and AUM as of: 30/04/2025 Assets Under Management (AUM): 295.69 (million EUR)

ISIN code: LU2356220926 Replication type: Physical

100% SOLACTIVE EURO GOVERNMENT GREEN

BOND INDEX

Date of the first NAV: 25/06/2021 First NAV: 10.00 (EUR)

switching, redeeming and/or transferring shares."

Objective and Investment Policy

The Amundi Euro Government Green Bond (DR) UCITS ETF - Acc is a UCITS compliant exchange traded fund that aims to track the benchmark index Solactive Euro Government Green Bond Index.

Risk Indicator (Source: Fund Admin)



The risk indicator assumes you keep the product for 3

The summary risk indicator is a guide to the level of risk of this product compared to other products. It shows how likely it is that the product will lose money because of movement in the markets or because we are not able to pay you.

It is important for potential investors to evaluate the risks described below and in the fund prospectus which can be found on www.amundietf.com

CAPITAL AT RISK: ETFs are tracking instruments: Their risk profile is similar to a

CAPITAL AT RISK: ETFs are tracking instruments: Their risk profile is similar to a direct investment in the Underlying Index. Investors' capital is fully at risk and investors may not get back the amount originally invested.

REPLICATION RISK: The fund objectives might not be reached due to unexpected events on the underlying markets which will impact the index calculation and the efficient fund replication.

COUNTERPARTY RISK: Investors are exposed to risks resulting from the use of an OTC Swap with MORGAN STANLEY BANK AG, SOCIETE GENERALE. In-line with UCITS guidelines, the exposure to the counterparty cannot exceed 10% of the total fund assets. Physically replicated ETFs may have counterparty risk. the total fund assets. Physically replicated ETFs may have counterparty risk resulting from the use of a Securities Lending Programme

resulting from the use of a Securities Lending Programme.

UNDERLYING RISK: The Underlying Index of a Amundi ETF may be complex and volatile. When investing in commodities, the Underlying Index is calculated with reference to commodity futures contracts exposing the investor to a liquidity risk linked to costs such as cost of carry and transportation. ETFs exposed to Emerging Markets carry a greater risk of potential loss than investment in Developed Markets as they are exposed to a wide range of unpredictable nerging Market risks.

CURRENCY RISK: ETFs may be exposed to currency risk if the ETF is denominated in a currency different to that of the Underlying Index they are tracking. This means that exchange rate fluctuations could have a negative or

positive effect on returns.

LIQUIDITY RISK: Liquidity is provided by registered market-makers on the respective stock exchange where the ETF is listed. On-exchange liquidity may be limited as a result of a suspension in the underlying market represented by the Underlying Index tracked by the ETF; a failure in the systems of one of the relevant stock exchanges, The market-maker systems; or an abnormal trading situation or event.

Returns (Source: Fund Admin) - Past performance does not predict future returns

« Technical net asset values may be calculated and published for any calendar day (excluding Saturdays and Sundays) that is neither a

business day nor a transaction day. These technical net asset values are merely indicative and will not be the basis for purchasing,

Performances from 25/06/2021 to 30/04/2025 (Source: Fund Admin)



Cumulative returns* (Source: Fund Admin)

	YTD	1 month	3 months	1 year	3 years	5 years	10 years
Since	31/12/2024	31/03/2025	31/01/2025	30/04/2024	29/04/2022	-	-
Portfolio	-0.70%	2.71%	-0.05%	2.99%	-11.55%	-	-
Benchmark	-0.65%	2.71%	-0.03%	3.17%	-11.13%	-	-
Spread	-0.05%	0.00%	-0.03%	-0.18%	-0.42%	-	-

Calendar year performance* (Source: Fund Admin)

	2024	2023	2022	2021	2020
Portfolio	-0.20%	8.52%	-30.37%	-	-
Benchmark	-0.03%	8.70%	-30.28%	-	-
Spread	-0.18%	-0.19%	-0.09%	-	-

* Source : Amundi. The above cover complete periods of 12 months for each calendar year. Past performance is no predictor of current and future results and does not guarantee future yield. Any losses or gains do not take into consideration any costs, commissions and fees incurred by the investor in the issue and buyout of the shares (e.g. taxes, brokerage fees or other commissions deducted by the financial intermediary). If performance is calculated in a currency other than the euro, any losses or gains generated can thereby be affected by exchange rate fluctuations (both upward and downward). The discrepancy accounts for the performance difference between the portfolio and the index.

Risk indicators (Source: Fund Admin) *

	1 year	3 years
Portfolio volatility	7.70%	12.09%
Benchmark volatility	7.70%	12.09%
Ex-post Tracking Error	0.02%	0.03%
Sharpe ratio	-0.04	-0.56

* Volatility is a statistical indicator that measures an asset's variations around its average value. For example, market variations of +/- 1.5% per day correspond to a volatility of 25% per year.

The Tracking Error represents the annualised volatility of the performance differences between the ETF and the











Description of the Index

The benchmark index is representative of the performance of investment grade rated Green Bonds issued by European countries and denominated in EUR. Green Bonds are issued in order to fund projects that have positive environmental outcomes. To be eligible for inclusion in the index, a bond must be considered as a "Green Bond" by the Climate Bonds Initiative and meet specific criteria pertaining, in particular, to its issue size (at least 300 million outstanding amount), its issuer (countries of the Eurozone primarily), maturity (at least one year until maturity), ratings (only investment grade bonds are eligible) and denomination currency (EUR only).

Portfolio Data (Source: Amundi)

Information (Source: Amundi)

Asset class : Bond Exposure : International

Holdings : 24

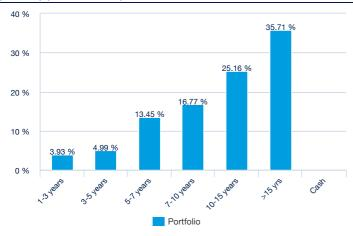
Portfolio Indicators (Source: Fund Admin)

	Portfolio
Modified duration ¹	11.27
Average rating ²	A-
Yield To Maturity	3.05%

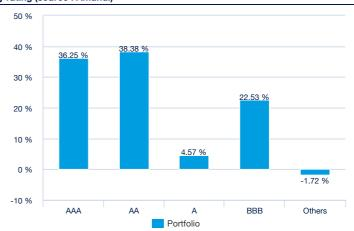
- ¹ Modified duration (in points) estimates a bond portfolio's percentage price change for 1% change in yield
- ² Based on cash bonds and CDS but excludes other types of derivatives

Portfolio Breakdown (Source: Amundi)

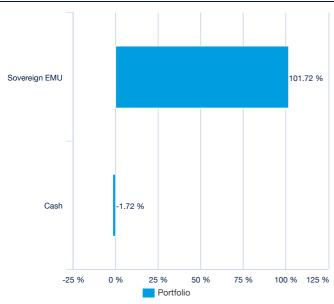
By maturity (Source: Amundi)



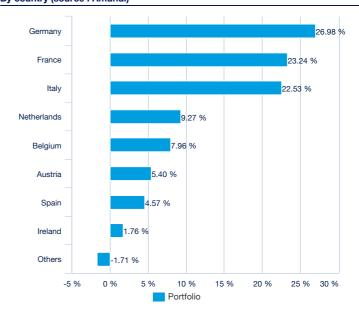
By rating (source : Amundi)



By issuer (Source: Amundi)



By country (source : Amundi)









Principal characteristics (Source : Amundi)

Fund structure	SICAV under Luxembourg law		
UCITS compliant	UCITS		
Management Company	Amundi Luxembourg SA		
Administrator	SOCIETE GENERALE LUXEMBOURG		
Custodian	SOCIETE GENERALE LUXEMBOURG		
Independent auditor	PRICEWATERHOUSECOOPERS LUXEMBOURG		
Share-class inception date	25/06/2021		
Share-class reference currency	EUR		
Classification	Not applicable		
Type of shares	Accumulation		
ISIN code	LU2356220926		
Minimum investment to the secondary market	1 Share(s)		
Frequency of NAV calculation	Daily		
Management fees and other administrative or operating costs	0.20%		
Entry charge (maximum)	5.00%		
Exit charge (maximum)	5.00%		
Fiscal year end	September		

Listing data (source : Amundi)

Place	Hours	CCY	Mnemo	Bloomberg Ticker	Bloomberg iNAV	Reuters RIC	Reuters iNAV
Nyse Euronext Paris	9:00 - 17:30	EUR	ERTH	ERTH FP	ERTHEUIV	EGGB.PA	ERTHEUIV
London Stock Exchange	9:00 - 17:30	GBP	ERTH	EART LN	EARTGBIV	EART.L	EARTGBIV
Deutsche Börse	9:00 - 17:30	EUR	ERTH	EAH GY	ERTHEUIV	EAHG.DE	ERTHEUIV
Borsa Italiana	9:00 - 17:30	EUR	ERTH	ERTH IM	ERTHEUIV	ERTH.MI	ERTHEUIV
Six Swiss Exchange	9:00 - 17:30	CHF	ERTH	ERTH SW	ERTHCHIV	ERTH.S	ERTHCHIV

ETF Sales contact		Amundi contact					
France & Luxembourg Germany & Austria Italy Switzerland (German) Switzerland (French) United Kingdom UNITED KINGDOM (Instit) Netherlands	Germany & Austria +49 (0) 800 111 1928 Italy +39 02 0065 2965 Switzerland (German) +41 44 588 99 36 Switzerland (French) +41 22 316 01 51 United Kingdom +44 (0) 20 7 074 9598 UNITED KINGDOM (Instit) +44 (0) 800 260 5644		Amundi ETF 90 bd Pasteur CS 21564 75 730 Paris Cedex 15 - France Hotline: +33 (0)1 76 32 47 74 info-etf@amundi.com ETF Capital Markets contact				
lordic countries +46 8 5348 2271 long Kong +65 64 39 93 50 spain +34 914 36 72 45	Téléphone Bloomberg IB Chat	+33 (0)1 76 32 19 93 Capital Markets Amundi ETF Capital Markets Amundi HK ETF					







Index Providers

The financial instrument is not sponsored, promoted, sold or supported in any other manner by Solactive AG nor does Solactive AG offer any express or implicit guarantee or assurance either with regard to the results of using the index and/or index trade mark or the index price at any time or in any other respect. The index is calculated and published by Solactive AG. Solactive AG uses its best efforts to ensure that the index is calculated correctly. Irrespective of its obligations towards the issuer, Solactive AG has no obligation to point out errors in the index to third parties including but not limited to investors and/or financial intermediaries of the financial instrument. Neither publication of the index by Solactive AG nor the licensing of the index or index trade mark for the purpose of use in connection with the financial instrument constitutes a recommendation by Solactive AG to invest capital in said financial instrument nor does it in any way represent an assurance or opinion of Solactive AG with regard to any investment in this financial instrument.

Important information

This document is of a commercial nature and not of a regulatory nature.

It is each investor's responsibility to ascertain that it is authorised to subscribe, or invest into this product.

Prior to investing in the product, investors should seek independent financial, tax, accounting and legal advice.

Amundi Euro Government Green Bond is an investment company with Variable Capital (SICAV) incorporated under Luxembourg Law, listed on the official list of Undertakings for Collective Investment, authorised under Part I of the Luxembourg Law of 17th December 2010 (the "2010 Law") on Undertakings for Collective Investment in accordance with provisions of the Directive 2009/65/EC (the "2009 Directive") and subject to the supervision of the Commission de Surveillance du Secteur Financier (CSSF). The product is a sub-fund of Amundi Euro Government Green Bond and has been approved by the CSSF and has been notified to the AMF to be marketed in France.

Amundi Asset Management ("Amundi AM") recommend that investors read carefully the "risk factors" section of the product's prospectus and the "Risk and reward" section of the Key Investor Information Document (KIID). The prospectus in English and the KIID in French are available free of charge on wwww.amundietf.com or upon request to info@amundietf.com

The attention of investors is drawn to the fact that, the prospectus is only available in English.

Units of a specific UCITS ETF managed by an asset manager and purchased on the secondary market cannot usually be sold directly back to the asset manager itself. Investors must buy and sell units on a secondary market with the assistance of an intermediary (e.g. a stockbroker) and may incur fees for doing so. In addition, investors may pay more than the current net asset value when buying units and may receive less than the current net asset value when selling them.

Updated composition of the product's investment portfolio is available on www.amundietf.com. In addition, the indicative net asset value is published on the Reuters and Bloomberg pages of the product, and might also be mentioned on the websites of the stock exchanges where the product is listed.

There is no guarantee that the fund's objective will be met. The fund may not always be able to replicate exactly the performance of the index (or indices).

This product includes a risk of capital loss. The redemption value of this product may be less than the amount initially invested. In a worst case scenario, investors could sustain the loss of their entire investment.

The index referred to herein (the "Index") is not sponsored, approved or sold by Amundi Asset Management ("Amundi AM"). Amundi AM shall not assume any responsibility in this respect. The accuracy, completeness or relevance of the information which has been drawn from external sources is not guaranteed although it is drawn from sources reasonably believed to be reliable. Subject to any applicable law, Amundi AM shall not assume any liability in this respect. The market information displayed in this document is based on data at a given moment and may change from time to time.

THIS DOCUMENT DOES NOT CONSTITUTE AN OFFER FOR SALE OF SECURITIES IN THE UNITED STATES OF AMERICA. THE PRODUCT HEREIN DESCRIBED WILL NOT BEREGISTERED UNDER THE U.S. SECURITIES ACT OF 1933, AS AMENDED (THE "U.S. SECURITIES ACT") AND MAY NOT BE OFFERED OR SOLD IN THE UNITED STATES OF AMERICAWITHOUT BEING REGISTERED OR BEING EXEMPTED FROM REGISTRATION UNDER THE U.S. SECURITIES ACT.

This factsheet is issued by Amundi Asset Management, société anonyme à directoire et conseil de surveillance having its registered office at 91-93, boulevard Pasteur, 75015Paris (France), 419 223 375 RCS Nanterre, authorized and regulated by the Autorité des marchés financiers (AMF). Amundi AM is represented in the UK by Amundi Asset Management UK LLP, which isauthorized and regulated by Financial Conduct Authority in the UK.

